
Hinduism

RAMA AND SITA

Thursday

There are 4 different characters in this picture. You will find out about them in a Hindu story today.

CHOOSE ONE CHARACTER TO LOOK CLOSELY AT. TAKE TIME TO DRAW YOUR CHARACTER NOTICING ALL OF THE INTERESTING THINGS ABOUT THEM.



What did you notice about the character you drew?

- WHAT THEY ARE WEARING. WHAT THEY ARE HOLDING. THEIR POSTURE OR POSITION IN THE PICTURE.
- What do you think your character is like?
- IMPORTANT? KIND?

Watch this video showing the story of Rama and Sita

CLICK HERE FOR THE LINK

RAMA



These characters are all inspirational to Hindus.

They are thought to have juljilled their dharma (duty) perjectly.

What is the role of the character you drew in the story?

How did they fulfil their dharma?

LAKSHMAN

SITA





Hinduism

RAMA AND SITA

Friday

Think about the story of Rama and Sita from last lesson.

CAN YOU SUM UP WHAT HAPPENS IN 7 WORDS?

<u>Click here for a different version</u> of the story if you have forgotten.


Look at the different roles below

A SON	A HUSBAND	A KING
A BROTHER	A FRIEND	A QUEEN
A SISTER	A WIFE	

Think about the character you drew last lesson.


What role or roles did they have? What are the duties for characters in these roles?

USE THE EMOJI LINE TO THINK ABOUT HOW WELL YOUR CHARACTER FULFILLED THEIR DUTY.



Write a sentence to explain why you placed them there on the line.

REMIND YOURSELF ABOUT THE CHARACTER OF RAVANA.



Place him on the line depending on how he puljilled his duties as a king.

We have been learning about what dharma means to Hindus.

WRITE 2 SENTENCES EXPLAINING WHAT DHARMA MEANS. HERE ARE SOME WORDS TO HELP

