Beach Safety - Flags and Signs

About this Resource:

Beach Safety Flags and Signs worksheets to the meanings of flags and signs at the seaside.

Differentiation:

Beginner Match the flags with the meanings given and colour them correctly. Aimed at Year 1 Secure/Year 2 Secure.

Easy Write the correct meaning next to the correct flag or sign and colour them correctly. Aimed at Year 3 Secure/Year 4 Secure.

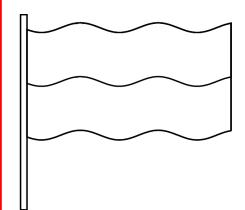
Tricky Research beach safety and identify the colours and meanings of flags and signs. Aimed at Year 5 Secure/Year 6 Secure.

Did you like this resource? Don't forget to review it here.



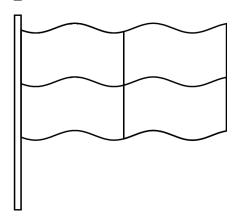
Beach Safety — Flags and Signs

Match the meaning to the flag, then colour the flag in the correct colour.



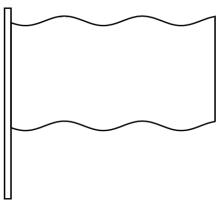
Red flag

This is a warning flag. Never go in the water when this flag is flying.



Orange windsock

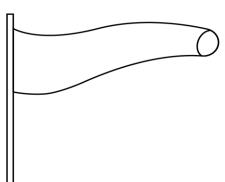
Shows when strong winds are blowing. Don't use inflatables (things to help you float on the water) when the windsock is flying.



Black and white chequered flag

This area is for surfers, paddleboards, kayaks and non-powered crafts.

Do not swim or bodyboard in this area.



Red and yellow flag

Lifeguards patrol this area, making it the safest place to swim, bodyboard or use inflatables.




Beach Safety - Flags and Signs

Match the meaning to the flag, then colour the flag in the correct colour.




Red flag

This is a warning flag. Never go in the water when this flag is flying.

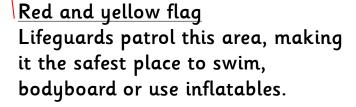


Orange windsock

Shows when strong winds are blowing. Don't use inflatables (things to help you float on the water) when the windsock is flying.



Black and white chequered flag This area is for surfers, paddleboards, kayaks and nonpowered crafts. Do not swim or bodyboard in this






area.

Beach Safety — Flags and Signs Write the correct meaning next to each flag or sign, then colour them in the correct colour.			
	J J ,		
-			
-			
-			
-			
, v			
		-	
//ii \			
The black and white chequered	These signs tell you not to do	An orange windsock shows	
flag tells us which area is for surfers and non-powered craft.	something e.g. No Swimming.	when strong winds are blowing. Don't use inflatables	
Do not swim in this area.		when this is flying.	
The red flag is a warning flag. Never go in the water when	The red and yellow flag tells us that lifeguards patrol this area.	These signs warn of danger e.g. Beware – deep water.	
this flag is flying.	It is the safest place to swim, bodyboard or use inflatables.	·	




Beach Safety - Flags and Signs

Write the correct meaning next to each flag or sign, then colour them in the correct colour.



The red flag is a warning flag. Never go in the water when this flag is flying.



The black and white chequered flag tells us which area is for surfers and non-powered craft.

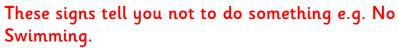
Do not swim in this area.



The red and yellow flag tells us that lifeguards patrol this area. It is the safest place to swim, bodyboard or use inflatables.



An orange windsock shows when strong winds are blowing. Don't use inflatables when this is flying.





These signs warn of danger e.g. Beware - deep water.

The black and white chequered flag tells us which area is for surfers and non-powered craft. Do not swim in this area.	These signs tell you not to do something e.g. No Swimming.	An orange windsock shows when strong winds are blowing. Don't use inflatables when this is flying.
The red flag is a warning flag. Never go in the water when this flag is flying.	The red and yellow flag tells us that lifeguards patrol this area. It is the safest place to swim, bodyboard or use inflatables.	These signs warn of danger e.g. Beware — deep water.



Like this? Find more differentiated Summer resources here.




Beach Safety — Flags and Signs Research the meaning of each flag or sign, then colour them in the correct colour.




Like this? Find more differentiated Summer resources here.

Beach Safety — Flags and Signs Research the meaning of each flag or sign, then colour them in the correct colour.



This flag is a warning flag. Never go in the water when this flag is flying.




This flag tells us that lifeguards patrol the area. It is the safest place to swim.



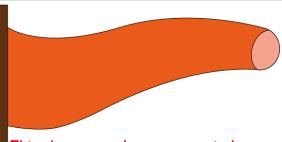
Beware - Strong Currents



No Diving



Do not swim in this area. It is for surfers and non-powered craft.



This shows us when strong winds are blowing. Never use inflatables when the windsock is flying.



No Swimming



Beware - Deep Water

