

# Maths

Measurement

Maths | Year 2 | Measurement | Compare and Sequence | Lesson 2 of 3: What's the Time Mr Wolf?

#### Aim

• To sequence and compare different times of the day.

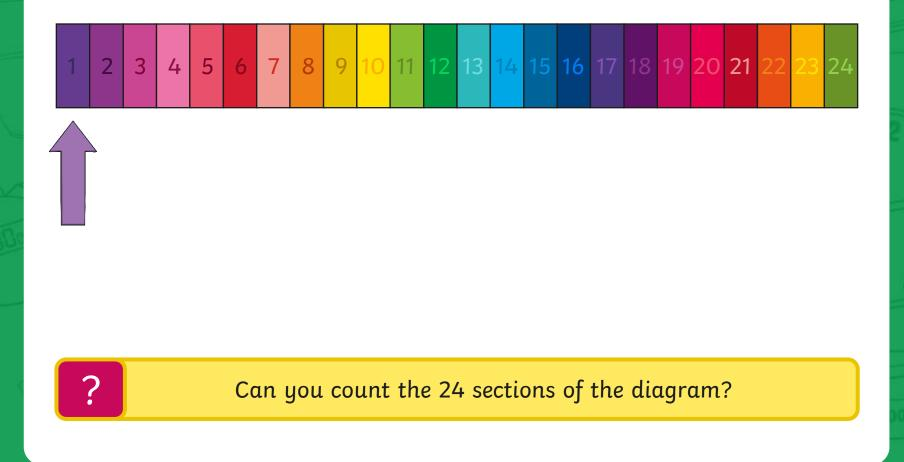
#### **Success Criteria**

- I can use vocabulary to describe different intervals of time.
- I can say whether everyday activities usually take place before noon or after noon.
- I can compare how long different events take in a day.

### Mr Wolf




There are 24 hours in one day.



## Mr Wolf



The middle part of a day in known as **noon**.

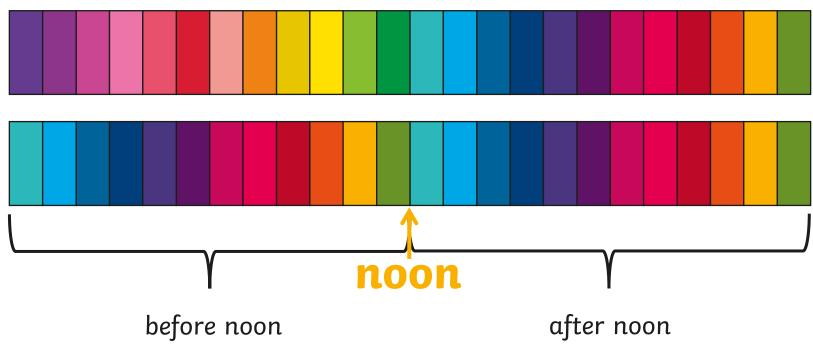


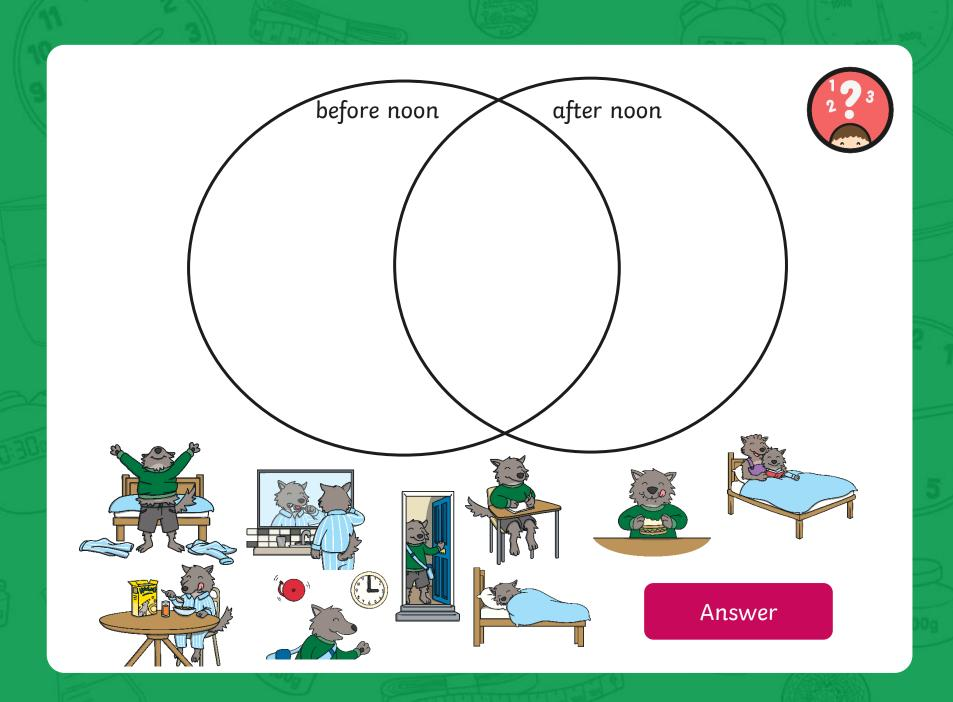
## Mr Wolf



Noon is at 12 o'clock. This can also be known as **midday**.

24 hours

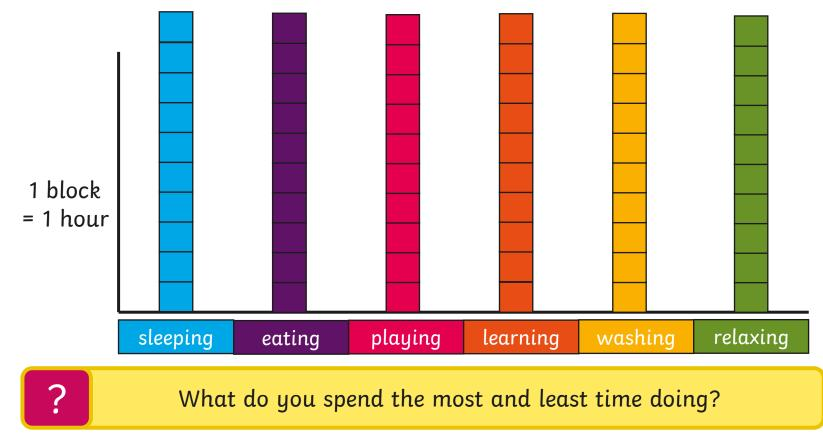






## A Day in the Life of...

This is a block graph to show how you spend your day. Click to select how your time is spent.



## My Day




Complete your own block graph to show how you spend time in a day.

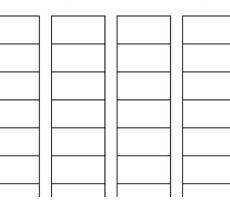
#### My Day

To sequence and compare different times of the day.

Complete the block graph to show how you spend your time in a day.

A Block Graph to Show How I Spend My Time in a Day



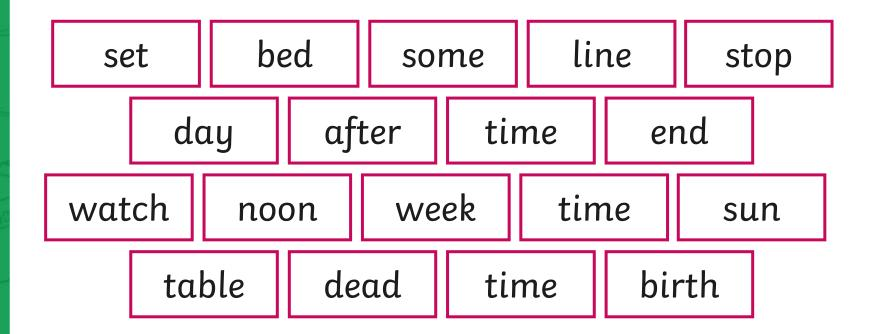




#### **Compound Time**



Put two time words together to make some compound words.

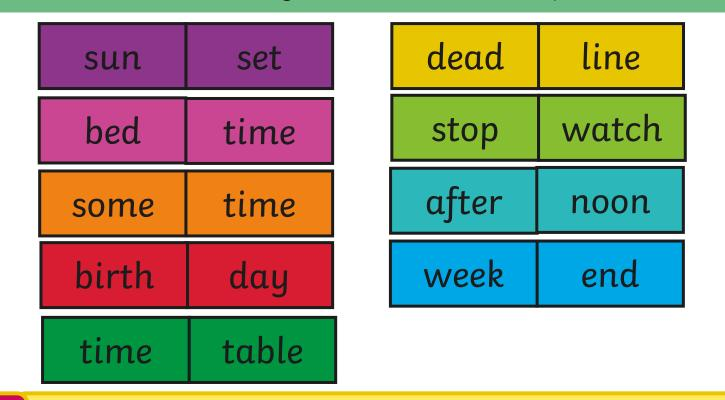


Click to see if you matched them correctly.

#### **Compound Time**



Put two time words together to make some compound words.



What do each of these words mean?

Which words measure time? Which words describe time?

?

